## ET-DLE150

This zoom lens is designed for use with the  $DLP^{TM}$  projector. The lens makes it possible to vary the projection distance by changing the focal distance.

NOTE: Please use the lens only on the specified Panasonic  $\mathsf{DLP}^{\mathsf{TM}}$  projector.

## **Specifications**

F value: 1.8–2.4

Focal distance (f): 19.4 mm-27.9 mm

Dimensions (W x H x D): 95 x 95 x 168 mm (3-3/4" x 3-3/4" x 6-5/8")

Weight: 1.1 kg (2.4 lbs)

## **Dimensions**

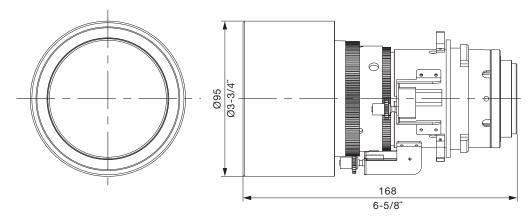
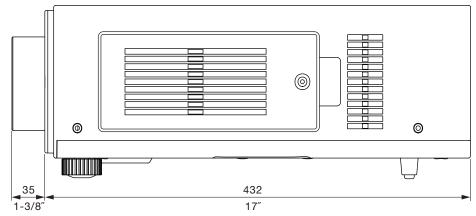
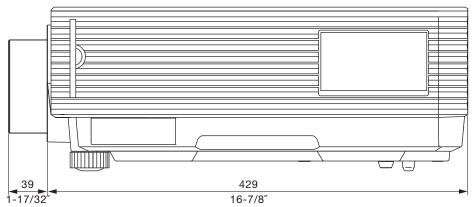


Illustration shows the lens attached to the PT-DZ6710/DZ6700/DZ6700L/DW6300S/DW6300LS/DW6300K/DW6300LK/D6000S/D6000LS/D6000K/D6000LK.



The illustration shows the lens attached to the PT-D4000.



unit: mm (inch) NOTE: This illustration is not drawn to scale.

For information on the projection distance, refer to the specifications for the projector to which the lens will be mounted. DLP is a trademark of Texas Instruments. Weights and dimensions shown are approximate. Specifications subject to change without notice.